Q1.An aerospace engineer has built two differently designed wings. One wing is made from an aluminium alloy and the other is made from a carbon fibre composite.

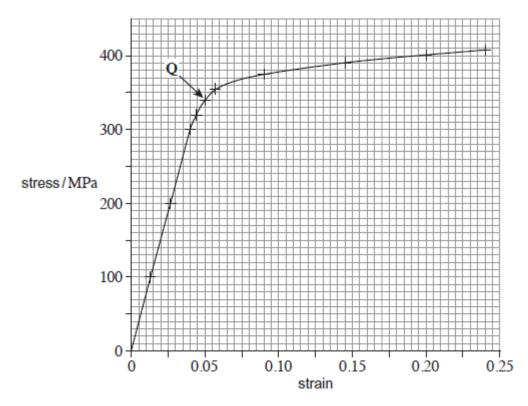
The engineer tests a sample of each material by applying a varying stress.

(a) Tick () two of the boxes in the table below to indicate which are properties of the material from which the wing is made.

breaking stress	
stiffness constant, k	
tensile strain	
tensile stress	
Young modulus	

(1)

(b) Below is the stress-strain graph that the engineer obtains for the aluminium alloy.



(i) The engineer has labelled a point \mathbf{Q} on the graph. This is a point beyond which the behaviour of the material changes irreversibly. State the name for this point.

		(1)
	(ii) Use the graph to determine the Young modulus of the aluminium alloy. Show your working.	
	Young modulus = Pa	(2)
(c)	The engineer who carried out the experiment to obtain the stress-strain graph decided to stretch another sample to a strain of 0.10. She then gradually reduced the stress to zero.	
	Show by drawing on the graph how you would expect the stress to vary with strain as the stress is reduced.	(2)
		(2)
(d)	Calculate the volume of 25.0 kg of the aluminium alloy.	
	density of aluminium alloy = $2.78 \times 10^3 \text{ kg m}^{-3}$.	
	volume = m ³	(1)
(e)	1.28% of the aluminium alloy's volume is copper. Calculate the mass of pure aluminium needed to make 25.0 kg of the aluminium alloy.	
	density of pure aluminium = $2.70 \times 10^3 \text{ kg m}^{-3}$.	

			(Total 9 ma	(2) arks)
Q2.lf	the w	veather becomes warmer. Therefore, with ched and fixed into place while still stret	·	
	Youn	following data is typical for a length of so ag modulus of steel = as sectional area of a length of rail = aunt of pre-strain =	2.0 × 10 ¹¹ Pa 7.5 × 10 ⁻³ m ² 2.5 × 10 ⁻⁵ for each kelvin rise in temperature the rail is expected to experience.	
		el rail is laid when the temperature is 8 train of 3.0×10^{-4} .	°C and the engineer decides to use a	
	(a)	Calculate the tensile force required to the engineer.	produce the pre-strain in the rail required by	
		tensile	e force = N	(3)
	(b)	Calculate the elastic strain energy sto pre-strained as in part (a)	red in a rail of unstressed length 45 m when	
		elastic strain	energy = J	(2)

mass of pure aluminium =kg

(c) Calculate the temperature at which the steel rail becomes unstressed.

temperature =°C

(d) Explain why the engineer does not use the highest observed temperature at the location of the railway track to determine the amount of pre-strain to use.

(Total 9 marks)

Q3.The term **ultrasound** refers to vibrations in a material that occur at frequencies too high to be detected by a human ear. When ultrasound waves move through a solid, both longitudinal and transverse vibrations may be involved. For the longitudinal vibrations in a solid, the speed c of the ultrasound wave is given by

$$c = \sqrt{\frac{E}{\rho}}$$

where E is the Young modulus of the material and ρ is the density. Values for c and ρ are given in the table below.

Substance	<i>c</i> / m s⁻¹	$ ho$ / kg m $^{ extsf{-}3}$
glass	5100	2500
sea water	1400	1000

Ultrasound waves, like electromagnetic radiation, can travel through the surface between two materials. When all the energy is transmitted from one material to the other, the materials are said to be **acoustically matched**. This happens when ρc is the same for both materials.

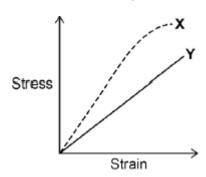
(a)	Calculate the magnitude of the Young modulus for glass.	
	Young modulus =	(1)
(b)	State your answer to (a) in terms of SI fundamental units.	
		(1)
(c)	The passage states that 'when ultrasound waves move through a solid both longitudinal and transverse vibrations may be involved'.	
	State the difference between longitudinal and transverse waves.	
		(0)
		(2)
(d)	Show that when two materials are acoustically matched, the ratio of their Young moduli is equal to the ratio of their speeds of the ultrasound waves.	
		(2)
(e)	The wave speed in a material X is twice that in material Y. X and Y are acoustically	

(f) Ultrasound waves obey the same laws of reflection and refraction as electromagnetic waves.

Using data from **Table 1**, discuss the conditions for which total internal reflection can occur when ultrasound waves travel between glass and sea water.

(Total 10 marks)

Q4.The diagram shows how the stress varies with strain for metal specimens X and Y which are different. Both specimens were stretched until they broke.

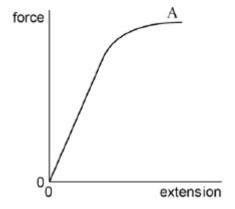


Which of the following is incorrect?

Α	X is stiffer than Y	0
В	X has a higher value of the Young modulus	0
С	X is more brittle than Y	0
D	Y has a lower maximum tensile stress than X	0

(Total 1 mark)

Q5.A student adds a series of masses to a vertical metal wire of circular cross–section and measures the extension of the wire produced. The figure below is a force-extension graph of the data.



(a) Mark on the figure the point P, the limit beyond which Hooke's law is no longer obeyed.

(1)

(b) Outline how the student can use these results and other measurements to determine the Young modulus of the wire.

		(3)
(c)	When the wire has been extended to \boldsymbol{A} , the masses are removed one by one and the extension re-measured.	
	Draw, on the figure above, the shape of the graph that the student will obtain.	(4)
		(1)
(d)	Explain why the graph has the shape you have drawn.	
		(2)
(e)	The metal wire is used to make a cable of diameter 6.0 mm. The Young modulus of metal of the cable is 2.0×10^{11} Pa.	
	Calculate the force necessary to produce a strain of 0.20% in the cable.	
	force = kN	(3)
(f)	The cable is used in a crane to lift a mass of 600 kg.	
, ,	Determine the maximum acceleration with which the mass can be lifted if the strain in the cable is not to exceed 0.20%.	

(g)	An engineer redesigns the crane to lift a 1200 kg load at the same maximum acceleration.	
	Discuss the changes that could be made to the cable of the crane to achieve without exceeding 0.20% strain.	this,
		(3) otal 16 marks)

acceleration = m s⁻²

(3)